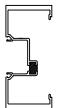


WINDLOAD CHART

450 TCS



3

2

5

6

MULLION SPACING IN FEET

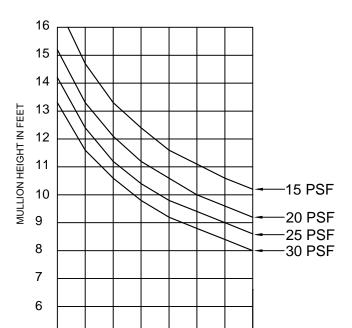
8

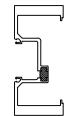
PART #TIV452 I = 4.606S = 2.04

MATERIAL: 6063-T6 ALUM

Fy = 25 ksi

E = 10,100 ksi

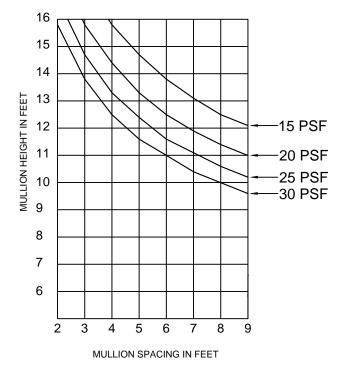




PART #TH452 I =7.6897 S = 3.41

MATERIAL: 6063-T6 ALUM

Fy = 25 ksiE = 10,100 ksi

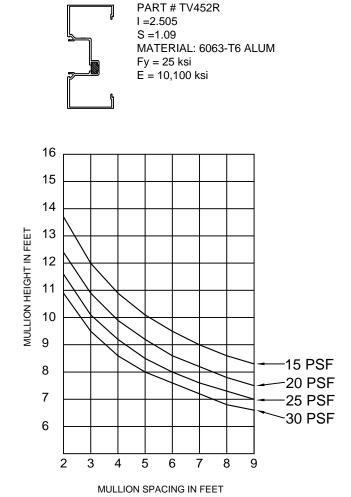


BASED ON A MEMBER DEFLECTION L/175



WINDLOAD CHART

450 TCS

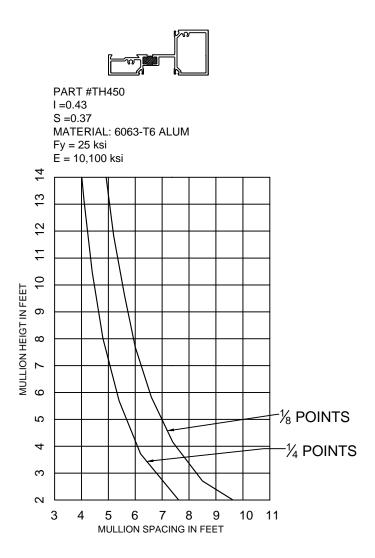


BASED ON A MEMBER DEFLECTION L/175



DEAD LOAD CHART

450 TCS



BASED ON A MEMBER DEFLECTION L/360